Gift Tags











Tags














Merry Christmas





"Frame-able" Printable

HO HOHOHOHOHO HO HO HO HO HO HO H() -HO HO HO HO HO HO HO H HO HO HO HO HO HO HO

Country Design Style

Christmas Organization

Christmas Box Labels

BOXOF CONTENTS	BOXOF CONTENTS
BOXOF CONTENTS	BOXOF CONTENTS

Small Box Labels

CONTENTS	CONTENTS
CONTENTS	CONTENTS
CONTENTS	CONTENTS
CONTENTS	CONTENTS
CONTENTS	CONTENTS
CONTENTS	CONTENTS




DECEMBER 2016

SUN	Mon	TUE	WED	THU	FRI	SAT
]	2	3
4	5	6	7	8	٩	10
11	12	13	14	15	16	17
18	19	20	21	22	23	24
25	26	27	28	29	30	31


	V	*
\bigcirc		X
		Jult -
200 200 200	V	*
\bigcirc		X
		Jet -
		HO HO
		HOHO

Place Cards















Christmas Organization

Party Checklist
Three weeks out
 Pick a theme for the party. Not necessary but it does help in picking decor, food, invitations. Pick the date and time. Build your guest list. Make or buy invitation and send them out. I like to send invites out 3 weeks before the party. Plan the menu and build the shopping and decorations list.
Plan the music
Two weeks out
 Start planning the tableware and serving pieces. If you're planning a buffet set it up with serving pieces and "walk" the line. Plan centerpieces Make or buy favors Check party lighting during the times of the party. Fill in with candles or extra lighting.
One week to three days out
 Shop for groceries. Save fresh food for the day before the party. Start making any dishes that can be prepared in advance. Make sure you have room for guest to mingle. Remove any unnecessary items. Set up a bar away from the kitchen if possible Clean the house well.
Two days out
 Set out your clothes and jewelry Set up the table/buffet Check the front entry way. Sweep the porch.
Day Before
 Shop for fresh food and flowers. Set up centerpieces and favors. Prep for last minute cooking needs. Chopping, washing, opening, chilling Quickly clean the party area and kitchen Go to bed earlyif possible.
Morning of the Party
 Check bathrooms Finish up food Prepare the coffeemaker Dress
Hour before the Party Set out room temperature hors d'oeuvres Hide messy pans if needed. Turn on the music light the candles

Country De	sign Style
	A MARCON

Gift List

For	GIFT	BUDGET	Actual	BOUGHT	WRAPPED